MEASURING MICROSCOPES MINISCOPES

0.0000 0.0000 0.0000



The lineup provides high accuracy and ease of use and meets a wide range of needs.

Measuring Microscopes

MM-Series

The MM-series are products Nikon is most proud of, with a variety of enhanced features such as higher measurement accuracy and coordination with data processing systems.



MM TYPE

Z Motorized	Variable Magnification	Z-axis Linear Scale	Basic
MM-800N/LMT MM-800N/LMFA MM-400N/LMFA P6	MM-800N/LV MM-800N/LVFA MM-400N/LVFA P 6	MM-800N/LT MM-800N/SLT MM-400N/LT MM-800N/LFA MM-400N/LFA	MM-800N/T MM-800N/ST MM-400N/T MM-400N/ST MM-400N/SM

- In addition to the easy-to-use design, an motorized vertical movement mechanism is available.
- Transmissive lighting enables switching between white and green LED light.
- Stages can be selected from 3 types for MM-400N and 6 types for MM-800N (max 300x200 mm).
- Digital image measurement is possible with the E-MAX (V3 set) measurement support system.
- Data processing unit DP-E1A which combines high functionality and ease of use is available.
- The coarse/fine movement switching lever and RESET/SEND button are near the X/Y axis handle of the stage.
- Aperture diaphragm function for transmitted illuminator is available for both MM-400N and MM-800N, supporting the measurement of cylindrical parts.
- Power consumption has been reduced by 10%*1 compared to the former MM-400/MM-800 series models. The manufacturer provides environmentally friendly products and complies with the RoHS Directive and other laws and regulations*2.
- *1. Calculated based on Nikon evaluation values *2. Based on Nikon standards, in consideration of domestic and foreign laws and regulations





X-axis handle (around switch)

Y-axis handle (around switch)



UNIVERSAL TYPE

Z-axis Linear Scale

MM-800N/LMU MM-400N/LMU

PN

Z Motorized

MM-800N/LU MM-800N/SLU MM-400N/SLUFA MM-400N/SLU

P8

MM-400N/SU

MM-800N/U

MM-800N/SU

MM-400N/U

Basic

Function Icons



Focusing Aid The Focusing Aid (FA) ensures accurate Z-axis focusing.



Universal Epi-illuminator Focusing Aid A universal epi-illuminator with Focusing Aid (FA) mechanism.



Variable Magnification Two objective lenses can be attached, making magnification

changeover easy.



Z-axis Motorized Motion A dedicated controller provides easy and accurate up/down novements.



Dual Side Coarse/Fine Focus Knob Coarse/fine focus knobs are on



Built-in Z-axis Linear Scale Z-axis reading is possible for non-contact height measurement



Trinocular Optical Head Ideal for configuration with hotomicrography equipment.



Monocular Optical Head For applications where cost performance is priority.



Universal Epi-illuminator Supports a wide range of applications.



LED Illuminator White LED illuminator for brightfield use.



MM TYPE

Highly accurate measurement is achieved with proven optical technology and control functions.

Improved lighting performance for wide range of needs

LED Illuminator

The diascopic LED illuminator has both white and green light sources, and the operator can easily switch the light without inserting or removing filters. The high-intensity white LED lighting has a constant color temperature and the light modulator responds guickly, so efficient high-precision measurement is possible. Furthermore, it has low power consumption and long life.




LED transmissive illuminator LED reflective illuminator

8-segment LED Ring Light CYN-E1 (option for MM-type)

- Highlights the edges of samples that are difficult to see under normal lighting, such as plastic molded products.
- Selectable 8-segment ON/OFF LED with a large amount of light and a 30° angle of incidence.
- Compatible with 1×, 3×, 5×, and 10×measuring microscope objective lenses










8-seament LED Rina Light CYN-E1

Lighiting from left side

Improved accuracy/repeatability of height measurements

Focusing Aid (FA)

A newly developed split-prism-type FA with a clear pattern makes it possible to accurately focus in the Z-axis and reduces height measurement errors caused by the depth of field of the objective lens. There are two types of patterns, light and dark, and it is possible to switch between them according to the surface properties of the test object.



Objective lenses for MM TYPE

These compact objectives feature long working distance and excellent resolution, which helps to reduce measurement errors.



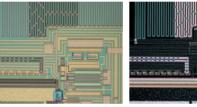
Magnification	1×	3×	5×	10×	20×	50×	100×
WD (mm)	79	75	64	48	20	15	4
NA	0.03	0.09	0.13	0.2	0.4	0.55	0.75
Physical depth of focus (µm)	305.5	33.9	16.2	6.8	1.7	0.9	0.4
F.O.V for eyepieces (CFWN 10x F.N.20)	20	6.66	4	2	1	0.4	0.2


UNIVERSAL TYPE

Enhanced the accuracy of height measurements and a variety of illuminators make possible both an expanded observation area and high-precision measurement

Lineup of a variety of illuminators

- Universal Reflective Illuminator LV-UEPI2 Optimal illumination conditions can be linked to the field of view aperture, aperture diaphragm, and shutter.
- Universal Reflective Illuminator LV-UEPI Automatically opens the field of view aperture and aperture diaphragm when switching between brightfield and darkfield.
- FA Reflective Illuminator LV-UEPI FA Has the FA for more precise height measurement.





Briahtfield Semiconductors (IC wafers)

Darkfield Semiconductors (IC wafers)

Enhanced accuracy/repeatability of height measurements

Focusing Aid (FA)

There is a newly developed split-prism type FA. It enables more accurate focusing and reduces measurement errors caused by the depth of field of the objective lens. (Must be used with the LV-UEPI FA illuminator.)

Objective lenses for UNIVERSAL TYPE

This new optical system combines excellent chromatic aberration correction and long working distances. The edge detection for the location being measured and operability have been improved, and a wider variety of samples can be handled.

Observation Methods	Туре	Magnifications	NA	WD (mm)	Physical depth of focus(µm)	F.O.V for eyepieces (CFI 10x F.N.22)
		5×	0.15	23.5	12.22	4.4
	TU Plan Fluor EPI	10×	0.30	17.5	3.06	2.2
Brightfield	TU Plan EPI ELWD	20×	0.40	19.0	1.72	1.1
		50×	0.50	11.0	0.76	0.44
		100×	0.80	4.5	0.43	0.22
Brightfield/ Darkfield		5×	0.15	18.0	12.22	4.4
	TU Plan Fluor BD	10×	0.30	15.0	3.06	2.2
		20×	0.40	19.0	1.72	1.1
	TU Plan BD ELWD	50×	0.60	11.0	0.76	0.44
		100×	0.80	4.5	0.43	0.22



FA Reflective Illuminator LV-UEPI FA




Brightfield Darkfield DIC Polarizing Episcopic $\wedge *$ (LED) Diascopic (LED)

Episcopic DIC

Substrate

only simple polarizing observation



Dark line pattern



Light line pattern

MM TYPE

Z Motorized

Vertical movement is motorized so it is easy on the operator, and precise movements are possible. When combined with the FA trinocular observation unit height measurement error can be minimized.









Variable magnification

MM-800N/LV

MM-400N/LV

+ª⊕́• ∲₽₫

Two objective lenses, low magnification and high magnification, can be mounted and it is easy to switch between them. A single microscope can efficiently perform wide-field measurement at low magnification and highprecision height measurement at high magnification.




Main Specifications

Model	MM-800N/LMT, MM-800N/LMFA	MM-800N/LV, MM-800N/LVFA	MM-400N/LMT, MM-400N/LMFA	MM-400N/LV, MM-400N/LVFA	
Z-axis movement	Motorized (max. speed: 10 mm/sec)	Manual (dual side coarse/fine focus knob)	Motorized (max. speed: 10 mm/sec)	Manual (dual side coarse/fine focus knob)	
Optical head	Trinocular optical head, Trinocular optical FA head Variable magnification optical FA head		Trinocular optical head, Trinocular optical FA head	Variable magnification optical head, Variable magnification optical FA head	
Eyepiece inclination angle		25	5°		
Eyepiece		CFWN10X (F	Field No. 20)		
Objective lenses	Measuring microscope objectives 1X, 3X, 5X, 10X, 20X, 50X, 100X	Low magnification: 1X, 3X, 5X, 10X High magnification: 5X, 10X, 20X, 50X, 100X	Measuring microscope objectives 1X, 3X, 5X, 10X, 20X, 50X, 100X	Low magnification: 1X, 3X, 5X, 10X High magnification: 5X, 10X, 20X, 50X, 100X	
Stage ^{*1}	MHS 12x8C, MHS 10x6B, MHS 8x6E	3, MHS 6x4B, MHS 4x4B, MHS 2x2B	MHS 6x4B, MHS 4x4B, MHS 2x2B		
Light Source	Dias	scopic: White LED (standard), Greer	LED (standard) / Episcopic: White I	_ED	
Maximum sample height	200	mm	150	mm	
Dimensions (WxDxH), Weight (approx.)*2	380(W)×703(E Approx		300(W)×567(D)×638(H)mm, Approx. 50 kg		

*1: When attaching a MHS 6x4B, MHS 4x4B, or MHS 2x2B stage to MM-800N, a stage adapter is required. *2: Excludes stage and eyepiece

Z-axis linear encoder

Dual-axis handle type with built-in Z-axis scale. An FA trinocular optical head or non-FA trinocular optical head can be selected according to the application.



Basic

These are basic types for the MM-800N and 400N measuring microscopes with excellent cost performance. The optical head and stage can be selected according to the measurement application. (for XY measurement only)



Main Specifications

Model	MM-800N/L, MM-800N/LFA, MM-800N/SLT	MM-400N/L, MM-400N/LFA, MM-400N/SLT	MM-800N/T, MM-800N/ST	MM-400N/T, MM-400N/ST	MM-400N/M			
Z-axis movement		Manual (dual side coarse/fine focus knob)						
Optical head	Trinocu	Trinocular optical head, Trinocular optical FA head Trinocular optical head						
Eyepiece inclination angle		25°		·	30°			
Eyepiece		MM Eyepiece 10X (Field No. 20)						
Objective lenses	Measuring microscope objectives 1X, 3X, 5X, 10X, 20X, 50X, 100X							
Stage ^{*1}	MHS 12x8C, MHS 10x6B, MHS 8x6B, MHS 6x4B, MHS 6x4B, MHS 4x4B, MHS 6x4B, MHS 12x8C, MHS 10x6B, MHS 8x6B, MHS 6x4B, MHS 2x2B MHS 6x4B, MHS 2x2B				3 4x4B, MHS 2x2B			
Light Source	Dias	copic: White LED (standard), Gre	en LED (standard) / Episcopic: V	Vhite LED				
Maximum sample height	ht 200 mm 150 mm 200 mm		150) mm				
Dimensions (WxDxH), Weight (approx.)*2	H), 380(W)×703(D)×725(H)mm, 300(W)×567(D)×638(H)mm, 380(W)×703(D)×725(H)mm, 300(W)×567(D)×638(H)mm, Approx. 72 kg Approx. 50 kg Approx. 72 kg Approx. 50				, , , ,			

*1: When attaching a MHS 6x4B, MHS 4x4B, or MHS 2x2B stage to MM-800N, a stage adapter is required. *2: Excludes stage and eyepiece



Function Icons



Focusing Aid The Focusing Aid (FA) ensures accurate Z-axis focusing.



Universal Epi-illuminator Focusing Aid A universal epi-illuminator with Focusing Aid (FA) mechanism.



Variable Magnification Two objective lenses can be attached, making magnification changeover easy.



Z-axis Motorized Motion A dedicated controller provides easy and accurate up/down movements.



Dual Side Coarse/Fine Focus Knob Coarse/fine focus knobs are on both sides.



Built-in Z-axis Linear Scale Z-axis reading is possible for non-contact height measurement.



Trinocular Optical Head Ideal for configuration with photomicrography equipment.



Monocular Optical Head For applications where cost performance is priority.



Universal Epi-illuminator Supports a wide range of applications.



LED Illuminator White LED illuminator for brightfield use.

UNIVERSAL TYPE

Z Motorized

Universal-type with motorized vertical movement with universal reflective illuminator capable of brightfield, darkfield, simple polarization, and differential interference observation.



Z-axis linear encoder

Dual-axis handle type with built-in Z-axis scale. Combining with the LV-UEPI FA reflective illuminator, high-precision height measurements can be made.



Main Specifications

Model	MM-800N/LMU	MM-400N/LMU	MM-800N/LU, MM-800N/SLU	MM-400N/SLUFA, MM-400N/SLU		
Z-axis movement	Motorized (max. sp	eed: 10 mm/sec)	Manual (dual side coarse/fine focus knob)			
Eyepiece Tube	C-TB binocular tube	e, LV-TI3 trinocular eyepiece tube, L\	/-TT2 tilting trinocular eyepiece tube	(with built-in reticle)		
Eyepiece		CFI10X (Field No. 22), C	FI10XCM (Field No. 22)			
Objective lenses	TU Plan FLUOR EPI series, TU Plan FLUOR BD series, CFI L Plan EPI CR series					
Stage ^{*1}	MHS 12x8C, MHS 10x6B, MHS 8x6B, MHS 6x4B, MHS 4x4B, MHS 2x2B	MHS 6x4B, MHS 4x4B, MHS 2x2B	MHS 12x8C, MHS 10x6B, MHS 8x6B, MHS 6x4B, MHS 4x4B, MHS 2x2B	MHS 6x4B, MHS 4x4B, MHS 2x2B		
Light Source		Diascopic: White LED (standard), Green LED (standard)				
	Episcopic: Universal epi-illuminator with Focusing Aid LV-U EPI FA, Universal epi-illuminator LV-U EPI2*2, Universal epi-illuminator MM-C-LL LED Lamphouse (option for LV-U EPI and LV-U EPI2)*2					
Maximum sample height	200 mm	150 mm	200 mm	150 mm		
Dimensions (WxDxH), Weight (approx.)*3	380(W)×703(D)×725(H)mm, Approx. 72 kg	300(W)×567(D)×638(H)mm, Approx. 50 kg	380(W)×703(D)×725(H)mm, Approx. 72 kg	300(W)×567(D)×638(H)mm, Approx. 50 kg		

*1: When attaching a MHS 6x4B, MHS 4x4B, or MHS 2x2B stage to MM-800N, a stage adapter is required.

*2: Used with TI-PS100W power supply + MM-LH60PC *3: Excludes stage and eyepiece

Basic

Basic universal-type with universal reflective illuminator capable of brightfield, darkfield, simple polarization, and differential interference observation. (for XY measurement only)





Main Specifications

Model	MM-800N/U, MM-800N/SU	MM-400N/U, MM-400N/SU			
Z-axis movement	Manual (dual side coarse/fine focus knob)				
Eyepiece Tube		C-TB binocular tube, LV-TI3 trinocular eyepiece tube, LV-TT2 tilting trinocular eyepiece tube (with built-in reticle)			
Eyepiece	CFI10X (Field No. 22), 0	CFI10XCM (Field No. 22)			
Objective lenses	TU Plan FLUOR EPI series, TU Plan FLU	TU Plan FLUOR EPI series, TU Plan FLUOR BD series, CFI L Plan EPI CR series			
Stage ^{*1}	MHS 12x8C, MHS 10x6B, MHS 8x6B, MHS 6x4B, MHS 4x4B, MHS 2x2B	MHS 6x4B, MHS 4x4B, MHS 2x2B			
Light Source	Diascopic: White LED (standard), Green LED (standard)				
Episcopic: Universal epi-illuminator with Focusing Aid LV-U EPI FA, Universal epi-illuminator LV-U EPI2 ^{*2} , Universal epi-illuminator U-EPI ^{*2} , MM-C-LL LED Lamphouse (option for LV-U EPI and LV-U EPI2) ^{*2}		*2, Universal epi-illuminator U-EPI*2,			
Maximum sample height	200 mm	150 mm			
Dimensions (WxDxH), Weight (approx.)*3	380(W)×703(D)×725(H)mm, Approx. 72 kg	300(W)×567(D)×638(H)mm, Approx. 50 kg			

*1: When attaching a MHS 6x4B, MHS 4x4B, or MHS 2x2B stage to MM-800N, a stage adapter is required. *2: Used with TI-PS100W power supply + MM-LH60PC *3: Excludes stage and eyepiece





Function Icons



Focusing Aid The Focusing Aid (FA) ensures accurate Z-axis focusing.



Universal Epi-illuminator Focusing Aid A universal epi-illuminator with Focusing Aid (FA) mechanism.



Variable Magnification Two objective lenses can be attached, making magnification changeover easy.



Z-axis Motorized Motion A dedicated controller provides easy and accurate up/down movements.



Dual Side Coarse/Fine Focus Knob Coarse/fine focus knobs are on both sides.



Built-in Z-axis Linear Scale Z-axis reading is possible for non-contact height measurement.



Trinocular Optical Head Ideal for configuration with photomicrography equipment.



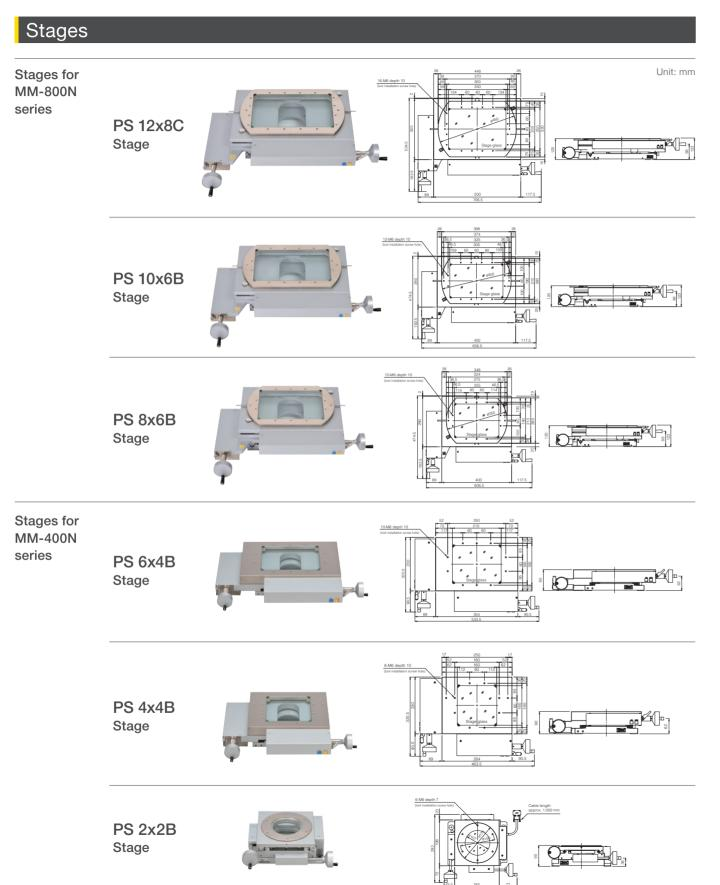
Monocular Optical Head For applications where cost performance is priority.



Universal Epi-illuminator Supports a wide range of applications.



LED Illuminator White LED illuminator for brightfield use.



Stage specifications

Туре	Surface area (mm)	Stage glass dimensions (mm)	Stroke (mm)	Reading method	Min. reading (µm)	Rotation range	Tool installation screw hall	Loading capacity (kg)	Weight (approx.)(kg)		
PS 12x8C	448×320	330×230	300×200			. 09	16-M6 depth 10		67		
PS 10x6B	398×260	305×190	250×150			±3° (Swivel plate)	12-M6 depth 10	20	51.5		
PS 8x6B	348×260	255×190	200×150	Linear encoder)		× 1 /	10-M6 depth 10		48.5
PS 6x4B	354×230	210×160	150×100			0.01	—	10-M6 depth 10	15	27.5	
PS 4x4B	284×230	160×160	100×100				_	8-M6 depth 10	10	23.5	
PS 2x2B	Ø174	Ø107	50×50			360° (Rotating table)	6-M6 depth 7	5	15.5		

MM Series Accuracy (with MM main body)

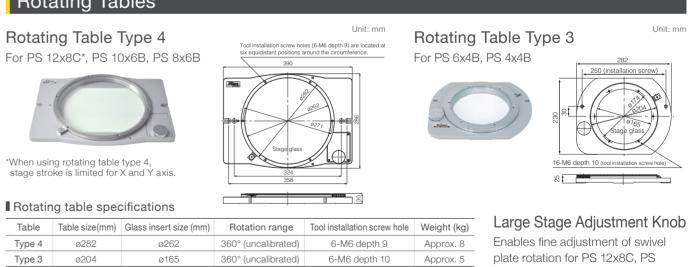
Accuracy	Conditions
2.0 + <i>L</i> /50 μm	Calibrated by a certified
2.5 + <i>L</i> /50 μm	Rotating table + Calibra

*L=measurement length in mm

*Temperature controlled room is required to ensure accuracy.

*Please contact Nikon for details regarding calibration by a certified engineer.

Rotating Tables



Tilting Center Fixture A

Used to hold machined samples for PS 2x2B, Rotating Table Type 3.

nter height (mm)	Tilt

Max. sample diameter and length when held level (mm)	Center height (mm)	Tilting angle	Weight (kg)
ø68×120	45	10°(in 1° increment)	Approx. 2.2

ed engineer

rated by a certified engineer

ation screw hole	Weight (kg)
depth 9	Approx. 8
depth 10	Approx. 5



10x6B and PS 8x6B.



Objectives 1x, 3x, 5x, 10x, 20x, 50x, 100x

These compact objectives feature long working distance and excellent resolution. Almost all have the same parfocal distances and come with lens adapters for quick and easy replacement.

- 3x objective is included with the measuring microscope.
- For installation on the optical head, an objective lens adapter is required. (excluding variable magnification optical head)



Magnification	1×	3×	5×	10×	20×	50×	100×
WD (mm)	79	75	64	48	20	15	4
NA	0.03	0.09	0.13	0.2	0.4	0.55	0.75
Physical depth of focus (µm)	305.5	33.9	16.2	6.8	1.7	0.9	0.4
F.O.V for eyepieces (CFWN 10x F.N.20)	20	6.66	4	2	1	0.4	0.2

These objective lenses use eco-friendly glass that does not contain lead, arsenic, or toxic substances, making them meet the environmental needs of the times.

Illuminators


8-Segment LED Ring Light

Enables illumination from eight directions.

- · Can be used with E-MAX
- RS-232C cable comes standard
- · E-BUS cable is required to control with E-MAX



Substrate





lighting


Reflective lighting

Substrate



LED ring light

Transmissive lighting



8-Segment LED ring light (360°)

Fiber-optics Illuminator Set

Offers easily adjustable brightness. The ring fiber illuminator minimizes shadows caused by any unevenness on the sample surface. The bifurcated fiber enables illumination from two directions.

- · Cannot be used with metallurgical microscope objectives
- Cannot be mounted when using 20x, 50x and 100x measuring microscope objectives

*Ring illuminator adapter is required for installation.



LED Ring Illuminator

Ideal for use in a production environment as LEDs have long product life. Uses white LEDs with a variable intensity control and constant color temperature.

- · Cannot be used with metallurgical microscope objectives
- Cannot be mounted when 20x, 50x and 100x measuring microscope objectives are used

*Ring illuminator adapter is required for installation.

Protractor Eyepieces (for MM Type only)

Note: Monocular adapter is required when using these eyepieces with trinocular tubes

Digital Protractor Evepiece*

Rotate crosshairs in the viewfield to measure angles. Display unit: 1 minute, 10 minutes *Not available for S and SL models

Viewfield includes crosshairs and 60° lines. Angle indexes are read by appropriate microscopes. Measuring range: 360°



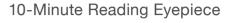


Direct C-mount Adapter

Used to install C-mount camera on the measuring microscope. • LV-TV tube is required

12

1-Minute Reading Evepiece



Viewfield includes crosshairs and angle indexes. When the knurled ring at the lower section of the eyepiece tube is turned, the crosshairs and the vernier both rotate 180°.



The use of the CFI60-2 series of high-performance objective lenses is possible, further improving optical performance

The TU Plan Fluor series of standard objective lenses with both excellent chromatic aberration correction and long working distances

This is a universal-type standard objective lens that make possible all observation methods with a single objective lens: brightfield, darkfield, simple polarization, differential interference, and epifluorescence using not only the visible region but also the UV region.

This new optical system combines excellent chromatic aberration correction and long working distances. The edge detection for the location being measured and operability have been improved, and a wider variety of samples can be handled.



TU Plan Fluor series

Brightfield

Туре	Magnifications	NA	WD (mm)	Physical depth of focus(µm)	F.O.V for eyepieces (CFI 10x F.N.22)
	5×	0.15	23.5	12.22	4.4
TU Plan Fluor EPI	10×	0.30	17.5	3.06	2.2
	20×	0.40	19.0	1.72	1.1
TU Plan EPI ELWD	50×	0.50	11.0	0.76	0.44
	100×	0.80	4.5	0.43	0.22

Brightfield/Darkfield

Туре	Magnifications	NA	WD (mm)	Physical depth of focus(µm)	F.O.V for eyepieces (CFI 10x F.N.22)
	5×	0.15	18.0	12.22	4.4
TU Plan Fluor BD	10×	0.30	15.0	3.06	2.2
	20×	0.40	19.0	1.72	1.1
TU Plan BD ELWD	50×	0.60	11.0	0.76	0.44
	100×	0.80	4.5	0.43	0.22

Objective lenses with cover glass thickness correction rings The CFI L Plan EPI CR Series

These are objective lenses with correction rings. High-contrast observation of cells and patterns is possible without being affected by the cover glass.

With correction mechanism


Туре	Magnification	NA	W.D.(mm)	Glass thickness correction range (mm)
CFI L Plan EPI CR	20x	0.45	10.9–10.0	0-1.2
CFI L Plan EPI CR	50x	0.7	3.9-3.0	0-1.2
CFI L Plan EPI CRA	100x	0.85	1.2-0.85	0-0.7
CFI L Plan EPI CRB	100x	0.85	1.3-0.95	0.6-1.3

Environmental Considerations

The TU Plan Fluor and CFI L Plan EPI CR series use eco-friendly glass that does not contain lead, arsenic, or toxic substances, making them meet the environmental needs of the times.



The CFI L Plan EPI CR series with correction rings



No correction for cover glass thickness (with 50× objective lens)



Tilting trinocular eyepiece tube

Tilting trinocular eyepiece tube

The LV-TT2 tilting trinocular eyepiece tube with builtin reticle offers comfort to all users, regardless of their viewing positions. The optical path changeover of 100:0/20:80 allows simultaneous use of a monitor.

Light source

A compact LED EPI lamphouse for brightfield, darkfield, and DIC observations is available.



DP-E1A

Data Processor with improved accuracy and ease of use

Effectively used in combination with a measuring microscope/profile projector, the DP-E1A quickly calculates geometrical features with simple and interactive operations. Measurement results are automatically memorized as teaching steps and can be easily used as a measurement routine.

Simple & interactive operation

Feature Oriented Operation allows the user to conduct measurements by following the graphics, providing a seamless measuring environment. Measurement results are automatically memorized as teaching steps and can be easily used as a measurement routine.




GD&T compliance

Geometric Dimensioning & Tolerancing defined by the ANSI Y 14.5M Specification is supported. In addition to Location Tolerancing such as True Position, MMC and LMC, determination of Form, Orientation and Runout can be conducted interactively.

Multi-language support

English, German, Japanese and various other Asian and European languages are supported.



Manual nosepieces

A variety of manual control nosepieces are available to suit all needs.

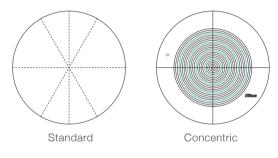
	Brightfield	Darkfield	DIC
C-N6	0	—	_
L-NBD5	0	0	_
L-NU5	0	0	0
		○ : Supported	-: Not supported

Templates

The following dedicated templates are available to facilitate profile comparison and measurements. Templates are designed for 3x objectives.

- Standard angle templates (standard)
- Concentric (diameter 0.2-4.6)*

*Cannot be attached to monocular type



E-Max Series

FOV Measurement with advanced digital image processing technology

Combined with the V3 digital camera, E-MAX series software provides various advanced measurements and processing functions, ranging from 2D data processing and image measurement, to data storage. Automated edge detection with sub-pixel processing enables more precise and repeatable measurement.

Saves the lighting conditions at the time of teaching for each

point input, and reproduces them accurately on replay.



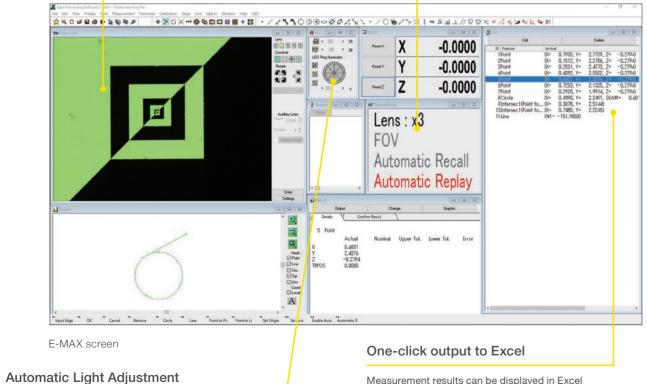
Automated edge detection and automatic replay functions

E-MAX V3 set

High-resolution digital images

High-resolution image measurement is possible with the combination of a digital camera and a measuring microscope. Images displayed in the video window can be saved in BMP or JPEG format.

Simply moving the stage to the navigated measurement area enables automatic in-screen measurement during replay. In addition, edge detection is done by automatically correcting the position of the stored image, greatly reducing measurement time and cost.



in real time. Even during manual measurements, measurement result files can be saved and Excel can be launched from E-MAX for speedy work.

Application Software for Measurement Support/Data Processing System

Custom Fit QC: Report and chart generating

Suitable for lot control of inspection data such as maximum value, minimum value, range, standard deviation, and process capability index.

- · Customization of inspection result sheets are possible, in addition to the 10 standard sheets
- BMP and JPEG files can be pasted onto the inspection result sheets
- · Graphs can be automatically generated
- Displays are adjustable between degree/minute/second
- · Easy to generate histograms, X-R control charts, and scatter diagrams

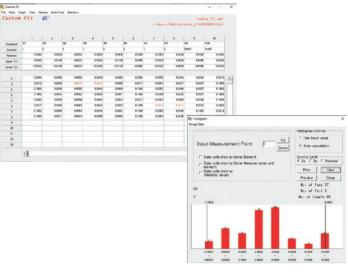
Custom Create: Direct link to Excel worksheets

Measurement data from counters and/or data processors can be transferred directly to Excel sheets. Multiple worksheets can be transferred at once, achieving efficient measurements.

- Compatible measuring instruments: MM-400N/800N series, DP-E1A, V-20B. V-12B
- Allows data transfer to customized inspection-result sheet forms
- 3 standard inspection result sheets are available

Operating environment:

- Windows[®]10 (32 bit / 64 bit) • Required memory: 512MB (min)
 - · Codevelopment: Aria Co., Ltd.





• Microsoft Excel® 2013, 2016, 2019, 2021

Counters

3-Axis/2-Axis Counters

The display unit can be mounted on either side of the main body. Counters can be connected with data processors and digital printers via the RS-232C port.



XY Reset Switch

Can be attached to the main body to easily reset values while using the stage.



X/Y-axis

Digital Thermal Printer TSP743II

Connect to the MM-400N/800N control box to print out values from the counter.



Calibration Scale 300 mm

Used to calibrate feeding accuracy of stage up to 300 mm. The scale is made of low expansion glass to minimize thermal error. Both 10 mm-interval sensor patterns and calibrations are provided.

Accuracy: Within 1 µm against compensation values.



Counter Remote Switch Enables remote control of the counter's RESET and SEND.



Foot Switch

Used to send load command to DP-E1A. Frees both hands to enhance measurement efficiency.

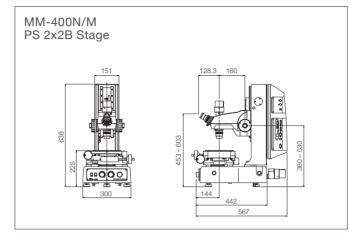


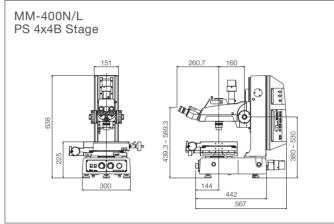
Vibration Isolation Table

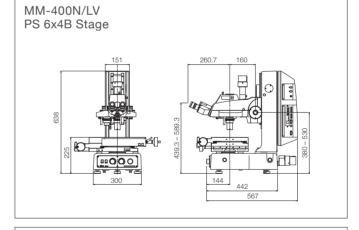
Provides a stable, even surface by reducing floor vibrations. Compatible with measuring microscopes, data processing systems, external light modulators, and computers.



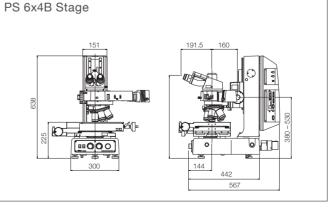
Dimensional Diagram



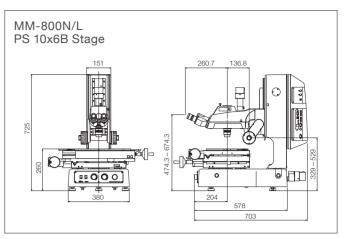


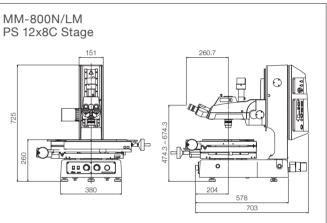


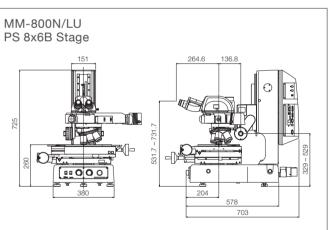
MM-400N/SLUFA

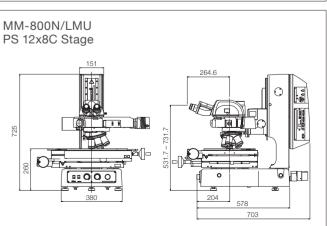


*Dimensions may vary depending on the combination of stage and optical head

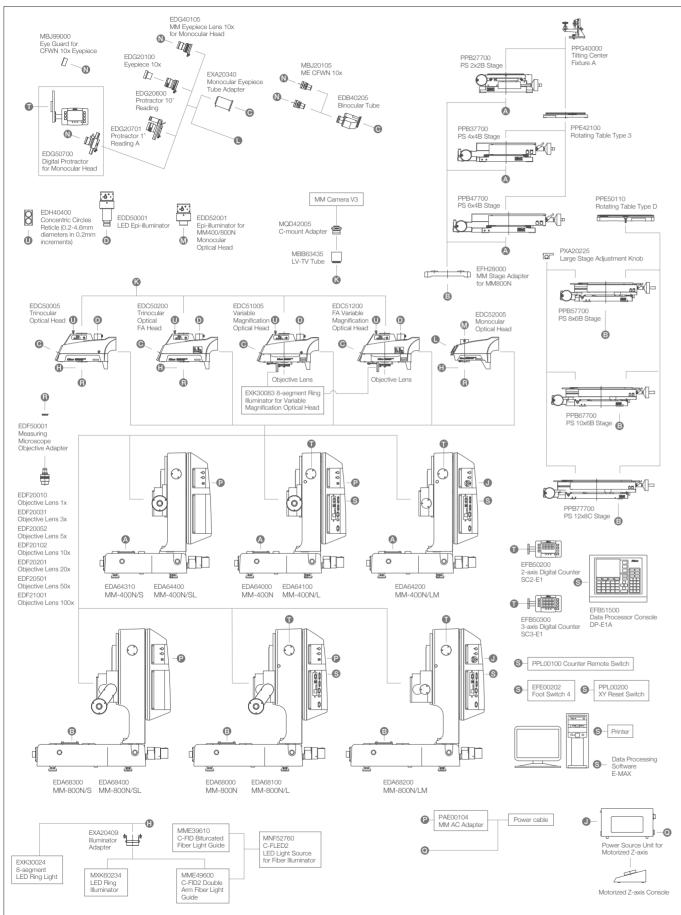




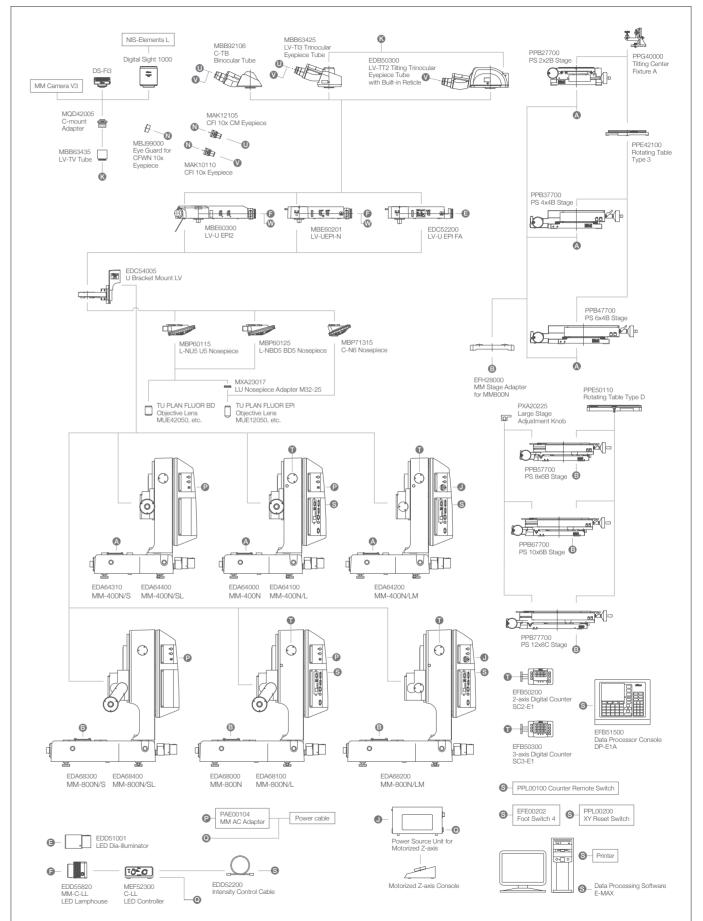




System Diagram (MM-Type)



System Diagram (U-Type)



Suggested Configuration Chart

MM-Type

		Model	MM-400N/S	MM-400N	MM-400N/L		MM-400N/LM	MM-800N/S	MM-800N	MM-800N/SL	MM-800N/L	MM-800N/LN
		Z-axis Motion	Manual	Manual	Manual	Manual	Motorized	Manual	Manual	Manual	Manual	Motorized
		Z-axis Scale	No	No	Yes	Yes	Yes	No	No	Yes	Yes	Yes
		MM Controller Backpack Interface	No	Yes	Yes	No	Yes	No	Yes	No	Yes	Yes
		Stage	PS 4x4B	PS 2x2B	PS 6x4B	PS 6x4B	PS 6x4B	PS 8x6B	PS 10x6B	PS 10x6B	PS 12x8C	PS 12x8C
		Head	Trinocular	Monocular	Trinocular Fiber Ring	Trinocular _	Trinocular 8-seg. LED	Trinocular	Trinocular White LED	FA		FA 8-seg. LED
	Product Code	Data Processors			DP-E1A		Ring E-MAX V3		Ring DP-E1A		Ring	Ring E-MAX V3
	EDA64000	MM-400N Stand	-	-	DP-ETA	-	E-IVIAX V3	-	DP-ETA	-	E-MAX V3	E-IVIAX V3
	EDA64100	MM-400N/L Stand	-	V	1							
	EDA64200	MM-400N/LM Stand			v		1					
Ð	EDA64310	MM-400N/S Stand										
Main Body Stand	EDA64400	MM-400N/SL Stand				1						
ζς Ο	EDA68000	MM-800N Stand							1			
â	EDA68100	MM-800N/L Stand									1	
Aain	EDA68200	MM-800N/LM Stand										1
2	EDA68400	MM-800N/SL Stand								1		
	EDA68300	MM-800N/S Stand						1				
	PAE00104	MM AC Adapter	✓ <i>✓</i>	1	✓ 2pcs	1		1	✓ 2pcs	~	~	
	Local supply	Power Cable	1	1	✓ 2pcs	1	1	1	✓ 2pcs	1	1	1
	EDC52005	Monocular Optical Head		1								
	EDG40105	MM Eyepiece Lens 10x for Monocular Head		1								
_	EDC50005	Trinocular Optical Head	1		1	1	1	1	1		1	
ube	EDC50200	Trinocular Optical FA Head								1		1
E co	EDB40205	Binocular Tube	1		1	1	1	1	1	1	1	1
ators	MBJ20105	CFWN 10x Eyepiece (2pcs)	1		1	1	1	1	1	1	1	1
Eyet	EDD50001	LED Epi-illuminator	∕		1	1	1	1	1	1	1	1
Head and Eyepiece enses Illuminators	EDD52001	Epi-illuminator for MM400N/800N Monocular Optical Head		1								
ad	EXK30024	8-segment LED Ring Light (100-240V)					1				~	1
E F	EXA20411	E-BUS Cable			1		1		1		1	1
Optical Head and Eyepiece Tube/ Lenses Illuminators	Local supply	Power Cable					1				1	1
	EXA20409	Illuminator Adapter			~				1			
	MME39610	C-FIR Ring Fiber Illuminator Guide			1							
	MNF52760	C-FLED2 LED Light Source for Fiber Illuminator			1							
	MXK60234	LED Ring Illuminator (100-240V) (ESD Type only)							1			
e "	EDF20031	Objective Lens 3x	1	1	1	1	1	1	1	1	1	1
activ	EDF20102	Objective Lens 10x								1		1
Objective Lenses	EDF50001	Measuring Microscope Objective Adapter	1	1	1	1	1	1	1	✓ 2pcs	1	✓ 2pcs
	PPB27700	PS 2x2B Stage		1								
les	PPB37700	PS 4x4B Stage	1									
Tab	PPB47700	PS 6x4B Stage			1	1	1					
Rotating Tables	PPB57700	PS 8x6B Stage						1				
lotal	PPB67700	PS 10x6B Stage	_						1	1		
and R	PPB77700	PS 12x8C Stage MM Stage Adapter for MM800									1	1
s ar	EFH28000	(PS 6x4B or smaller)										
Stages	PXA20225	Large Stage Adjustment Knob						1	1	~	~	1
St	PPE42100	Rotating Table Type 3			1	1	1					
	PPE50110	Rotating Table Type 4						1	1	1		
	EFB50200	2-axis Digital Counter SC2-E1		1					1			
	EFB50300	3-axis Digital Counter SC3-E1			1		1				1	1
e	EFB51500	Data Processor Console DP-E1A			1		1		1			
Print	PXA20218	SC-213 Z-signal Cable				1				1		
Data Processing System and Printer	PPL00200	XY Reset Switch		1								
n ar	EFE00202	Foot Switch 4			1		1		1		1	
ster	EXK30330 EXA20478	Thermal Printer Model TSP743 II 9-25 Pins RS-232C Cross Cable (2 m)			\ \				<i>\</i>			
Ś	EXK30105	Printer Paper							1			
sing	Local supply	Printer Paper Power Cable							1			
Cest	EDF11000	Data Processing Software E-MAX			¥		1		¥		1	
Pro	EXA20371	E-MAX Calibration Plate									✓ ✓	· ·
ata	EDE50100	MM Camera V3					✓ ✓				✓ ✓	1
õ	EDE50110	MM Camera V3 Cable					1				✓ ✓	✓ ✓
	MBB63435	LV-TV Tube					1					1
	MQD42005	C-mount Adapter	1								1	1

U-Type

		Model	MM-400N/U	MM-400N/LU	MM-400N/LMU	MM-800N/SU	MM-800N/LU	MM-800N/SLU	MM-800N/LMU	MM-800N/LMU	MM-800N/SLU
		Z-axis Motion	Manual	Manual	Motorized	Manual	Manual	Manual	Motorized	Manual	Manual
		Z-axis Scale	No	Yes	Yes	No	Yes	Yes	Yes	Yes	No
		MM Controller Backpack Interface	Yes	Yes	Yes	No	Yes	No	Yes	Yes	No
		Stage	PS 4x4B	PS 4x4B	PS 6x4B	PS 8x6B	PS 12x8C	PS 10x6B	PS 12x8C	PS 12x8C	PS 10x6E
		Head	C-TB	TT2	TI3	TI3	TT2	TT2	TT2	TT2	TI3
		Illuminator	LV-EPI LED	LV-U EPI FA	LV-U EPI2	LV-U EPI	LV-U EPI FA	LV-U EPI FA	LV-U EPI FA	LV-U EPI2	LV-U EPI F
		Illuminators	_	E-MAX V3	E-MAX V3	_	E-MAX V3	_	E-MAX V3	E-MAX V3	_
	Product Code	Data Processors	BF	BD-DIC	BD-DIC-FL	BF	BD-DIC	BD	BD-DIC	BD-DIC-FL	BF
	EDA64000	MM-400N Stand									
σ	EDA64100	MM-400N/L Stand		1							
Main Body Stand, U-bracket and Illuminator	EDA64200	MM-400N/LM Stand		•	1						
Xei	EDA64200	MM-400N/SL Stand			~						
orac	EDA68000	MM-800N Stand									
Ę č	EDA68100	MM-800N/L Stand									
p ie		MM-800N/L Stand					√				
ILUN	EDA68200								1	1	
2	EDA68400	MM-800N/SL Stand						1			1
õ	EDA68300	MM-800N/S Stand				1					
a	PAE00104	MM AC Adapter	1	1		1	1	1			1
Ξ	Local supply	Power Cable	1	1	1	1	✓	1	1	1	1
	EDC54005	U Bracket Mount LV	1	1	1	1	1	1	1	1	1
es	PPB37700	PS 4x4B Stage	1	1							
ab	PPB47700	PS 6x4B Stage			1						
1 D	PPB57700	PS 8x6B Stage				1					
titic	PPB67700	PS 10x6B Stage						1			1
Bo	PPB77700	PS 12x8C Stage					1		1	1	
Stages and Rotating Tables	EFH28000	MM Stage Adapter for MM800N (PS 6x4B or smaller)									
a S	PXA20225	Large Stage Adjustment Knob				1	1	1	1	1	1
ge	PPE42100	Rotating Table Type 3		1							
Ste	PPE50110	Rotating Table Type 4						1			
	EFB50200	2-axis Digital Counter SC2-E1	1								
F	EFB50300	3-axis Digital Counter SC3-E1		1	1		1		1	1	
lei	PXA20218	SC-213 Z-signal Cable						√			1
5	EFE00202	Foot Switch 4		1	1		1		1	1	
inte	EDF11000	Data Processing Software E-MAX		1	1		 ✓		1	1	
22 Å	EXA20371	E-MAX Calibration Plate		1	1		√ √		1	1	
and	EDE50100	MM Camera V3			1				1		
Data Processing System and Printer				1			1			1	
L GI	EDE50110	MM Camera V3 Cable		1	1		1		1	1	
_	MBB63435	LV-TV Tube		1	1		1		1	1	
	MQD42005	C-mount Adapter		1	1		1		1	1	
Ors	MQF52057	4-AC AC Adapter	1								
nat	Local supply	Power Cable	1								
Ē	MBE60201	LV-U EPI (BF DF DIC)				1					
1	EDC52200	LV-U EPI FA		1			1	1	1		1
U-Epi Illuminators	EDD51001	LED Dia-illuminator (used for U-FA as Epi-illuminator)		1			1	1	1		1
\supset	MBE60300	LV-U EPI2 (BF DF DIC FL)			1					1	
es es	MBN66950	LV-C-LCB Color Balance Filter			1	1				1	
ght Sources	EDD55820	MM-C-LL LED Lamphouse			1	1				1	
N E	MEF52300	C-LL LED Controller			1	1				1	
Light	Local supply	Power Cable			1	1				1	
	MBB92106	C-TB Binocular Tube	1	ĺ		İ					
n SUE	MBB63425	LV-TI3 Trinocular Eyepiece Tube		✓ 2pcs	1	1					1
С а	EDB50300	LV-TT2 Trinocular Tube with Built-in Reticle		✓ <u>2</u> p00			1	√	1	1	
Eyepiece Lenses	MAK10110	CFI 10x Eyepiece	1	✓ ✓	1	1					1
- Ye	MAK12105	CFI 10x CM Eyepiece with Crosshairs	✓ ✓	· ·	√ √	✓ ✓					
	MBP60115	L-NU5 U5 Nosepiece ESD	*	1		*	√		1		· ·
) Diec		-		√ 	✓ 		V		✓ 		
Nosepiece	MBP60125	L-NBD5 BD5 Nosepiece						1			
- Z	MBP71316	C-N6 Nosepiece (up to 5 objective lenses)	1			1					<i>✓</i>
	MUE12050	TU PLAN FLUOR EPI 5x	1			1					1
les	MUE12100	TU PLAN FLUOR EPI 10x	1			1					1
SO	MUE21200	TU PLAN EPI ELWD 20xA	1			1					1
SOOS	MUE21500	TU PLAN EPI ELWD 50xA	1			1					1
Ac	MUE42050	TU PLAN FLUOR BD 5x		1	1		1	1	1	1	
and	MUE42100	TU PLAN FLUOR BD 10x		1	1		1	1	1	1	
Se	MUE61200	TU PLAN BD ELWD 20x		1	1		1	1	1	1	
SUS	MUE61500	TU PLAN BD ELWD 50x		1	1		1	1	1	1	
Objective Lenses and Accessories	MUE61900	TU PLAN BD ELWD 100x		1	1		1	1	1	1	
tive.	MBP60170	L2-DIC DIC Prism for Eclipse Microscopes		1	1		√		1	1	
<u>jec</u>	MBN66923	LV-PO Polarizer for LV-U EPI2 (MBE60200)		1	1		√		1	1	
ŏ	MBN66922	L-AN Analyzer for LV-U EPI2 (MBE60200)			1					1	
		YM-PO Polarizer for LV-U EPI FA (EDC52200)	-	1			✓		1		-

• MM Cable for Simultaneous Use (PXA20224) is required for simultaneous use of Foot Switch and [RESET/SEND] buttons.

LED Episcopic & Diascopic Illuminator is a Class 1 LED Product

CLASS 1 LED PRODUCT

8-segment LED Ring Light is a Class 2 LED Product

CAUTION – CLASS 2 LED RADIATION DO NOT STARE INTO THE BEAM

ISO/IEC 17025 Certified

Nikon Corporation Industrial Solutions Business Unit is certified as an ISO/IEC 17025 accredited calibration laboratory for measuring microscopes and measuring projectors (profile projectors) by the Japan Accreditation Board for Conformity Assessment.

(ISO/IEC 17025: International standard, which specifies the general requirements to ensure that a laboratory is competent to carry out specific tests and/or calibrations)

Date of Initial accreditation:	September 8, 2006
Scope of accreditation:	Measuring microscopes
Accredited section:	Industrial Solutions Business Unit
Calibration site:	Customer's laboratory (field service)
Expanded Uncertainty:	X/Y-axis indication accuracy of measuring microscopes Linear scale up to 300 mm: (0.70 + 5.0 x 10^{-3} x <i>L</i>) µm

Specifications and equipment are subject to change without any notice or obligation on the part of the manufacturer. March 2025 ©2006-2025 NIKON CORPORATION N.B. Export of the products* in this brochure is controlled under the Japanese Foreign Exchange and Foreign Trade Law. Appropriate export procedures shall be required in case of export from Japan. *Products: Hardware and its technical information (including software)

WARNING TO ENSURE CORRECT USAGE, READ THE CORRESPONDING MANUALS CAREFULLY BEFORE USING THE EQUIPMENT.



NIKON CORPORATION 1-5-20, Nishioi, Shinagawa-ku, Tokyo 140-8601, Japan Tel: +81 3 6743 5742 https://industry.nikon.com/

NIKON METROLOGY EUROPE NV Interleuvenlaan 86, 3001 Leuven, Belgium Tel: +32 16 74 01 01 Sales.NM@nikon.com NIKON METROLOGY UK LTD. UNITED KINGDOM Tel: +44 1332 811 349 Sales.UK.NM@nikon.com NIKON METROLOGY SARL ERANCE Tel: +224 16 0 96 00 76

FRANCE Tel: +33 1-60 86 09 76 Sales.France.NM@nikon.com NIKON METROLOGY GMBH GERMANY Tel: +49 211 4544 6951 Sales.Germany.NM@nikon.com NIKON METROLOGY, INC. 12701 Grand River Road, Brighton, MI 48116 U.S.A. Tel: +1 810 220 4360 Sales.NM-US@nikon.com NIKON METROLOGY - MEXICO Sales.NM-US@nikon.com NIKON PRECISION (SHANGHAI) CO., LTD. CHINA TG: +282 11 6241 2050 (Shanghai)

CHINA Tel: +86 21 6841 2050 (Shanghai) CHINA Tel: +86 10 5831 2028 (Beijing branch) CHINA Tel: +86 20 3882 0551 (Guangzhou branch) Web.Nis@nikon.com

NIKON INSTRUMENTS KOREA CO., LTD. KOREA Tel: +82 2 6288 1900 NIK.Sales@nikon.com

NIKON SINGAPORE PTE LTD. SINGAPORE Tel: +65 6559 3651 NSG.Industrial-sales@nikon.com ISO 14001 Certified for NIKON CORPORATION

ISO 9001 Certified for NIKON CORPORATION Industrial Solutions Business Unit

> PT. NIKON INDONESIA INDONESIA Tel: +62 213 873 5005 PTN.Instruments@nikon.com NIKON SALES (THAILAND) CO., LTD. THAILAND Tel: +66 2633 5100 NST.Inst@nikon.com

Code No. 2CE-IOGH-6